KBDA

Digital AC Drive with CSP™*

Rugged Die-Cast Aluminum NEMA 4X / IP 65 Enclosure with Hinged Cover

Primary Features

Horsepower 1/8 to 5 HP, Programmable 1Ø & 3Ø Input 115/230/460 VAC, 50/60 Hz 3Ø Output 230/460 VAC 200% Starting Torque Digital Display with LED Status Indicators FDA Approved Finish**

Benefits

Saves Time

Easy to Install and Simple to Operate Does not require commissioning
With CSPTM you are up and running in less than 10 minutes.

Motors Last Longer Proprietary CL Software

Provides overload protection, prevents motor burnout and eliminates nuisance tripping. UL approved as electronic overload protector for motors.

Energy Saving

Uses only the power the application requires
Replacing constant speed with variable speed will
significantly reduce energy costs.

Economical to Use: Indoors or Out

Eliminates secondary enclosure

No holes to drill, no switches to install. No need to derate drive for high starting torque applications.

Combines Soft Start with Variable Speed

Adjustable Soft Start.

Customization for OEM's

When an off the shelf drive does not meet your needs, we will work with you to provide a custom drive solution, Ready to Use, "Out-of-the-Box."

Customization includes: Pre-calibrating or programming of a stock control, adding a custom label or branding, custom software, PLC functions or designing a new control.

GFCI Software allows the equipment to operate with Ground Fault Circuit Interruption circuit breakers or outlets.

AC MOTOR SPEED CONTROL NEMA 4X / IP 65

*CSPTM = Common Sense Programming. Parameters are organized into easy-to-understand intuitive groups. **White case only





OR SPEED CONT





Additional Features

Sensorless Flux Vector Control

Flux Vector Compensation with Static Auto-Tune provides excellent speed regulation with high torque loads throughout the entire speed range. Auto energy saving at light loads. Smooth motor torque.

Electronic Inrush Current Limit (EICL™) Protection

Eliminates harmful inrush AC line current during power up.

Multi-Function Output Relay

Can be used to turn equipment on or off, to signal a warning if the drive is put into "Stop" mode, or to signal if a fault has occurred.

Jog-Local/Remote

Set the drive to Jog Mode or changes between Local (Keypad) or Remote Operation.

Built-in Potentiometer

Quickest way to change motor speed.

Ride-Through

Provides smooth recovery to the previous set speed during a momentary power loss.

Holding Torque at Zero Speed

Resists motor shaft rotation when the drive is in "Stop" mode.

Regeneration Protection

Eliminates tripping due to high bus voltage caused by rapid deceleration of high inertial loads.

Undervoltage and Overvoltage Protection

Shuts down the drive if the AC line input voltage goes above or below the operating range.

Short Circuit Protection

Shuts down the drive if a short circuit occurs at the motor (phase-to-phase).

Drive Options

IODA Input/Output Multi-Function Board

Adds up to 17 points of additional I/O.

Modbus Serial Communication Module

See instruction manual for complete description.

Drive-Link™ Programming Kit

Allows PC programming.

On/Off AC Line Switch

Disconnects the AC line.

Class "A" (CE) RFI Filter

Installs inside the drive.

Liquidtight Fittings

Provides a liquid-tight seal for wiring the drive. Kit includes necessary liquidtight fittings.

Visit kbelectronics.com

to learn about Build-A-Drive™, KB's New AC Inverter Program.



KB Electronics, Inc. kbelectronics.com • info@kbelectronics.com


Automation and Control




Applications

- Actuators Air Cleaners Amusement Rides
- Ball Pitching Machines Blowers Boat Lifts
- Bowling Alley Lane Cleaners CNC Conveyors
- Door and Gate Openers Drilling Duct Cleaners
- Dumbwaiters Elevators and Hoists
- Exercise Equipment Fabric Processing Fans
- Feeders Film Processing Floor Cleaning
- Food Processing Garment Cutting
- Grinding and Polishing Hoppers Horse Walkers
- HVAC Indexers Irrigation Laminating
- Lift Station Pumps Machine Tools
- Medical Milling Mixers Oven Conveyors
- · Packaging · Paint Blenders, Shakers, and Sprayers
- Paper Handling Portable Equipment Used with GFCIs
- Pottery Wheels
 Printing
- Pumps Range Hoods Sandblasting Saws
- Sewing Stretch Wrap Textile Treadmills
- Therapeutic Vibrators Washing Machines
- Wave Soldering Web Processing Wheelchair Lifts
- Whole House Vacuums and Attic Fans
- Wire Feeders Wood and Metal Lathes and Cutters
- Winders and Unwinders

Case "B" - (Inches/mm)



Case "A" - (Inches/mm)



Maximum Depth: 5.86

Ratings

115/230 VAC 1-Phase Input • 230 VAC 3-Phase Output

	Part No.		Ratings		Net Weight		
Model No.	Gray	White*	HP, (kW)	Amps	Lbs.	kg	Case
KBDA-24D	9536	9537	1, (0.75)	3.6	5.9	2.7	А
KBDA-27D	9543	9544	2, (1.5)	6.7	10.3	4.7	В

230 VAC 1-Phase Input • 230 VAC 3-Phase Output

	Part No.		Ratings		Net Weight		
Model No.	Gray	White*	HP, (kW)	Amps	Lbs.	kg	Case
KBDA-29 (1P)	10003	10004	3, (2.25)	9.0	10.3	4.7	В

230 VAC 3-Phase Input • 230 VAC 3-Phase Output

	Part No.		Ratings		Net Weight		
Model No.	Gray	White*	HP, (kW)	Amps	Lbs.	kg	Case
KBDA-24P	9766	9767	1, (0.75)	3.6	5.9	2.7	А
KBDA-29	9545	9546	3, (2.25)	9.0	10.3	4.7	В

460 VAC 3-Phase Input • 460 VAC 3-Phase Output

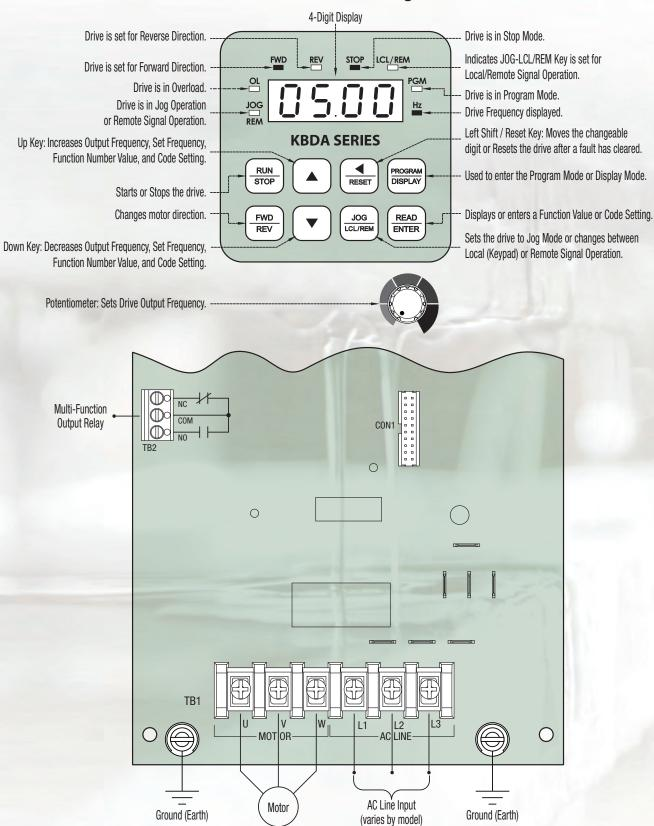
	Part No.		Ratings		Net Weight		
Model No.	Gray	White*	HP, (kW)	Amps	Lbs.	kg	Case
KBDA-42	9763	9764	1, (0.75)	2.0	5.9	2.7	А
KBDA-45	9659	9660	3, (2.25)	4.6	10.3	4.7	В
KBDA-48	9661	9662	5, (3.75)	8.3	10.3	4.7	В

^{*}FDA approved (white case only).

Specifications

the state of the s	
Maximum Load (% of Current Overload for 2 Minutes)	150
Switching Frequency (kHz)	8, 10, 12
Output Frequency Resolution (Hz)	0.06
Minimum Output Frequency to Motor (Hz)	0.3
Acceleration Time (Seconds)	0.1 – 180.0
Deceleration Time (Seconds)	0.3 - 180.0
Speed Range (Ratio)	60:1
Speed Regulation (30:1 Speed Range, 0 – Full Load) (% Base Speed)	2.5
Stalled Motor Trip Time (Seconds)	6
Braking	DC Injection
Operating Temperature Range (°C / °F)	0 - 40 / 32 - 104
Storage Temperature (°C / °F)	-25 - +85 / -13 - +185

General Connection Diagram





KB ELECTRONICS, INC.

(954) 346-4900 • Fax (954) 346-3377 Outside Florida Call Toll Free (800) 221-6570 info@kbelectronics.com • www.kbelectronics.com

Represented by:		